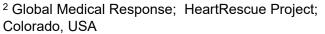
A Comprehensive System of Care Improves Neurologicallyfavorable Cardiac Arrest Survival



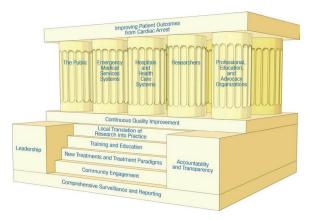
Angelo A. Salvucci,¹ Lynn J. White,² Raghav A Ravuri¹ Santa Barbara County Emergency Medical Services California, USA;





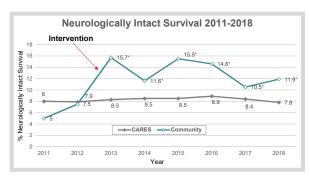
Objective:To evaluate the immediate and long-term results of introducing a comprehensive cardiac arrest management (CAM) system in a U.S. emergency medical services (EMS) jurisdiction according to structural description and outcome measures recommended by the U.S. Institute of Medicine (IOM).

Method: This is a before and after study in a community with a population of 450,000. The goal of a cardiac arrest resuscitation system is "to increase the likelihood of survival with good neurologic function for any person who suffers a cardiac arrest."1 Unifying framework involves five groups: the public; EMS; hospitals and health care systems; researchers; and professional, education and advocacy organizations.1 In 2012 the community created a Cardiac Arrest Management (CAM) system involving initiatives to strengthen all the elements referenced above. Performance was tracked using the Cardiac Arrest Registry to Enhance Survival (CARES). We compared all rhythm cardiac-etiology survival with favorable neurological survival using Cerebral Performance Category (CPC) 1 [full recovery] or 2 [mild deficit, lives independently] - between the year prior and year after CAM introduction (immediate) and the two years prior to the six years after (sustained).



¹ IOM. 2015. Strategies to improve cardiac arrest survival: A time to act. Washington, DC: The National Academies Press

Results: There was an immediate and sustained increase in neurologically-favorable survival following implementation of CAM in 2013. Comparing the year before to the year after CAM introduction, CPC 1 or 2 survival increased from 7.5% to 15.7%. Neurologically intact survival for all years following CAM implementation showed a statically significant difference over the CARES rates for the same years (see graph).



Conclusion: Introduction of CAM involving the elements described in the IOM report resulted in an immediate and sustained improvement in percentage of neurologically-favorable survival after sudden cardiac arrest. This provides further evidence for, and a roadmap to achieve, improved cardiac arrest outcomes.

| IOM Report | Cardiac Arrest Management (CAM) |
|------------------------------------------------|---------------------------------------------------------------------------------------------------------------------|
| Comprehensive Surveillance and Reporting | CARES Registry |
| Community Engagement | Hands-Only CPR Training Public Access AED Program |
| New Treatments and Treatment Paradigms | Continuous Chest CompressionsLow-Volume Bag-Mask Ventilations |
| Training and Education | Feedback-Enhanced CPR Training & Testing Choreographed EMS Treatment Protocols |
| Local Translation of Research into Practice | Minimizing Pre/Post Defibrillation IntervalsPost-ROSC Protocols |
| Continuous Quality Improvement Programs | 100% case reviewCPR quality metrics |
| Leadership | Coordinated System-wide oversightMulti-agency participation |
| Accountability and Transparency | Presentation of results to oversight committee of all stakeholders |